101

REP United States Representative District 35

Vote For 1

| | TOTAL | VOTE % | By Mail | Early Voting | Election Day |
|-----------------------------|-------|---------|---------|--------------|-----------------|
| Jenny Garcia Sharon | 37 | 57.81% | 2 | 17 | 18 |
| "Guillermo" William Hayward | 27 | 42.19% | 1 | 6 | 20 |
| Total Votes Cast | 64 | 100.00% | 3 | 23 | 38 |

REP Member State Board of Education, District 5

| | TOTAL | VOTE % | By Mail | Early Voting | Election Day |
|------------------|-------|---------|---------|--------------|-----------------|
| Lani Popp | 40 | 64.52% | 2 | 13 | 25 |
| Robert Morrow | 22 | 35.48% | 1 | 8 | 13 |
| Total Votes Cast | 62 | 100.00% | 3 | 21 | 38 |

102

REP United States Representative District 17

| | TOTAL | VOTE % | By Mail | Early Voting | Election Day |
|------------------|-------|---------|---------|--------------|-----------------|
| Pete Sessions | 17 | 56.67% | 1 | 9 | 7 |
| Renée Swann | 13 | 43.33% | 3 | 8 | 2 |
| Total Votes Cast | 30 | 100.00% | 4 | 17 | 9 |



107

REP United States Representative District 17

| | TOTAL | VOTE % | By Mail | Early Voting | Election Day |
|------------------|-------|---------|---------|--------------|-----------------|
| Pete Sessions | 7 | 31.82% | 2 | 0 | 5 |
| Renée Swann | 15 | 68.18% | 0 | 0 | 15 |
| Total Votes Cast | 22 | 100.00% | 2 | 0 | 20 |



109

REP United States Representative District 17

| | TOTAL | VOTE % | By Mail | Early Voting | Election Day |
|------------------|-------|---------|---------|--------------|-----------------|
| Pete Sessions | 38 | 55.88% | 12 | 15 | 11 |
| Renée Swann | 30 | 44.12% | 5 | 16 | 9 |
| Total Votes Cast | 68 | 100.00% | 17 | 31 | 20 |



110

REP United States Representative District 17


| | TOTAL | VOTE % | By Mail | Early Voting | Election Day |
|------------------|-------|---------|---------|--------------|-----------------|
| Pete Sessions | 95 | 49.48% | 10 | 50 | 35 |
| Renée Swann | 97 | 50.52% | 20 | 45 | 32 |
| Total Votes Cast | 192 | 100.00% | 30 | 95 | 67 |



111

REP United States Representative District 17

| | TOTAL | VOTE % | By Mail | Early Voting | Election Day |
|------------------|-------|---------|---------|--------------|-----------------|
| Pete Sessions | 53 | 51.96% | 1 | 34 | 18 |
| Renée Swann | 49 | 48.04% | 10 | 13 | 26 |
| Total Votes Cast | 102 | 100.00% | 11 | 47 | 44 |



112

REP United States Representative District 17

| | TOTAL | VOTE % | By Mail | Early Voting | Election Day |
|------------------|-------|---------|---------|--------------|-----------------|
| Pete Sessions | 14 | 77.78% | 2 | 7 | 5 |
| Renée Swann | 4 | 22.22% | 0 | 0 | 4 |
| Total Votes Cast | 18 | 100.00% | 2 | 7 | 9 |



113

REP United States Representative District 17

| | TOTAL | VOTE % | By Mail | Early Voting | Election Day |
|------------------|-------|---------|---------|--------------|-----------------|
| Pete Sessions | 65 | 54.62% | 11 | 28 | 26 |
| Renée Swann | 54 | 45.38% | 7 | 28 | 19 |
| Total Votes Cast | 119 | 100.00% | 18 | 56 | 45 |



114

REP Member State Board of Education, District 5

| | TOTAL | VOTE % | By Mail | Early Voting | Election Day |
|------------------|-------|---------|---------|--------------|-----------------|
| Lani Popp | 5 | 55.56% | 0 | 0 | 5 |
| Robert Morrow | 4 | 44.44% | 0 | 2 | 2 |
| Total Votes Cast | 9 | 100.00% | 0 | 2 | 7 |



115

REP United States Representative District 35

Vote For 1

| | TOTAL | VOTE % | By Mail | Early Voting | Election Day |
|-----------------------------|-------|--------|---------|--------------|-----------------|
| Jenny Garcia Sharon | 0 | | C | 0 | 0 |
| "Guillermo" William Hayward | 0 | | C | 0 | 0 |
| Total Votes Cast | 0 | | C | 0 | 0 |

REP Member State Board of Education, District 5

| | тот | AL VOTE % | By Mail Early \ | oting Ele | ection Day |
|------------------|-----|-----------|-----------------|-----------|---------------|
| Lani Popp | | 0 | 0 | 0 | 0 |
| Robert Morrow | | 0 | 0 | 0 | 0 |
| Total Votes Cast | | 0 | 0 | O | 0 |

116

REP United States Representative District 35

Vote For 1

| | TOTAL | VOTE % | By Mail | Early Voting | Election Day |
|-----------------------------|-------|--------|---------|--------------|-----------------|
| Jenny Garcia Sharon | 0 | | C | 0 | 0 |
| "Guillermo" William Hayward | 0 | | C | 0 | 0 |
| Total Votes Cast | 0 | | C | 0 | 0 |

REP Member State Board of Education, District 5

| | TOTAL | VOTE % | By Mail | Early Voting | Election Day |
|------------------|----------------|--------|---------|--------------|-----------------|
| Lani Popp | C | | T | 0 | 0 |
| Robert Morrow | C | | | 0 | 0 |
| Total Votes Cast | (\$\display \) | | | 0 0 | 0 |

117

REP United States Representative District 35

Vote For 1

| | TOTAL | VOTE % | By Mail | Early Voting | Election Day |
|-----------------------------|-------|---------|---------|--------------|-----------------|
| Jenny Garcia Sharon | 3 | 42.86% | 1 | 2 | 0 |
| "Guillermo" William Hayward | 4 | 57.14% | 0 | 1 | 3 |
| Total Votes Cast | 7 | 100.00% | 1 | 3 | 3 |


REP Member State Board of Education, District 5

| | TOTAL | VOTE % | By Mail Early | Voting Electi Day | |
|------------------|-------|---------|---------------|----------------------|---|
| Lani Popp | 5 | 62.50% | 1 | 3 | 1 |
| Robert Morrow | 3 | 37.50% | 0 | 0 | 3 |
| Total Votes Cast | 000 8 | 100.00% | 1 | 3 | 4 |

118

REP Member State Board of Education, District 5

| | TOTAL | VOTE % | By Mail | Early Voting | Election Day |
|------------------|-------|---------|---------|--------------|-----------------|
| Lani Popp | 2 | 100.00% | 1 | 1 | 0 |
| Robert Morrow | 0 | 0.00% | 0 | 0 | 0 |
| Total Votes Cast | 2 | 100.00% | 1 | 1 | 0 |



119

REP United States Representative District 35

Vote For 1

| | TOTAL | VOTE % | By Mail | Early Voting | Election Day |
|-----------------------------|-------|--------|---------|--------------|-----------------|
| Jenny Garcia Sharon | 0 | | C | 0 | 0 |
| "Guillermo" William Hayward | 0 | | C | 0 | 0 |
| Total Votes Cast | 0 | | C | 0 | 0 |

REP Member State Board of Education, District 5

| | 1 | OTAL | VOTE % | By Mail | Early Voting | Election Day |
|------------------|-----|------|---------------|---------|--------------|-----------------|
| Lani Popp | | 0 | | T | 0 | 0 |
| Robert Morrow | 797 | 0 | | | 0 | 0 |
| Total Votes Cast | | 0 | $\overline{}$ | | 0 | 0 |

120

REP United States Representative District 35

| | TOTAL | VOTE % | By Mail | Early Voting | Election Day |
|-----------------------------|-------|---------|---------|--------------|-----------------|
| Jenny Garcia Sharon | 1 | 100.00% | 1 | 0 | 0 |
| "Guillermo" William Hayward | 0 | 0.00% | 0 | 0 | 0 |
| Total Votes Cast | 1 | 100.00% | 1 | 0 | 0 |



121

REP United States Representative District 35

Vote For 1

| | TOTAL | VOTE % | By Mail | Early Voting | Election Day |
|-----------------------------|-------|---------|---------|--------------|-----------------|
| Jenny Garcia Sharon | 8 | 72.73% | C | 7 | 1 |
| "Guillermo" William Hayward | 3 | 27.27% | C | 1 | 2 |
| Total Votes Cast | 11 | 100.00% | O | 8 | 3 |

REP Member State Board of Education, District 5

| | TOTAL | VOTE % | By Mail Early Vo | ting Election Day |
|------------------|-------|-----------|------------------|----------------------|
| Lani Popp | | 8 66.67% | 0 | 7 1 |
| Robert Morrow | | 4 33.33% | 1 | 1 2 |
| Total Votes Cast | 8 8 1 | 2 100.00% | 1 | 8 3 |

122

REP Member State Board of Education, District 5

| | TOTAL | VOTE % | By Mail | Early Voting | Election Day |
|------------------|-------|---------|---------|--------------|-----------------|
| Lani Popp | 9 | 56.25% | 0 | 5 | 4 |
| Robert Morrow | 7 | 43.75% | 0 | 4 | 3 |
| Total Votes Cast | 16 | 100.00% | 0 | 9 | 7 |



124

REP Member State Board of Education, District 5

| | TOTAL | VOTE % | By Mail | Early Voting | Election Day |
|------------------|-------|---------|---------|--------------|-----------------|
| Lani Popp | 13 | 65.00% | 0 | 9 | 4 |
| Robert Morrow | 7 | 35.00% | 1 | 2 | 4 |
| Total Votes Cast | 20 | 100.00% | 1 | 11 | 8 |



126

REP Member State Board of Education, District 5

| | TOTAL | VOTE % | By Mail | Early Voting | Election Day |
|------------------|-------|---------|---------|--------------|-----------------|
| Lani Popp | 13 | 59.09% | 1 | 5 | 7 |
| Robert Morrow | 9 | 40.91% | 0 | 5 | 4 |
| Total Votes Cast | 22 | 100.00% | 1 | 10 | 11 |



127

REP Member State Board of Education, District 5

| | TOTAL | VOTE % | By Mail | Early Voting | Election Day |
|------------------|-------|--------|---------|--------------|-----------------|
| Lani Popp | 0 | | 0 | 0 | 0 |
| Robert Morrow | 0 | | 0 | 0 | 0 |
| Total Votes Cast | 0 | | 0 | 0 | 0 |



128

REP United States Representative District 35

| | TOTAL | VOTE % | By Mail | Early Voting | Election Day |
|-----------------------------|-------|--------|---------|--------------|-----------------|
| Jenny Garcia Sharon | 0 | | 0 | 0 | 0 |
| "Guillermo" William Hayward | 0 | | 0 | 0 | 0 |
| Total Votes Cast | 0 | | 0 | 0 | 0 |



129

REP Member State Board of Education, District 5

| | TOTAL | VOTE % | By Mail | Early Voting | Election Day |
|------------------|-------|---------|---------|--------------|-----------------|
| Lani Popp | 8 | 66.67% | 0 | 4 | 4 |
| Robert Morrow | 4 | 33.33% | 2 | 2 | 0 |
| Total Votes Cast | 12 | 100.00% | 2 | 6 | 4 |



130

REP Member State Board of Education, District 5

| | TOTAL | VOTE % | By Mail | Early Voting | Election Day |
|------------------|-------|---------|---------|--------------|-----------------|
| Lani Popp | 16 | 72.73% | 0 | 6 | 10 |
| Robert Morrow | 6 | 27.27% | 0 | 2 | 4 |
| Total Votes Cast | 22 | 100.00% | 0 | 8 | 14 |



132

REP Member State Board of Education, District 5

| | TOTAL | VOTE % | By Mail | Early Voting | Election Day |
|------------------|-------|---------|---------|--------------|-----------------|
| Lani Popp | 15 | 71.43% | 2 | 3 | 10 |
| Robert Morrow | 6 | 28.57% | 0 | 1 | 5 |
| Total Votes Cast | 21 | 100.00% | 2 | 4 | 15 |



133

REP Member State Board of Education, District 5

| | TOTAL | VOTE % | By Mail | Early Voting | Election Day |
|------------------|-------|---------|---------|--------------|-----------------|
| Lani Popp | 21 | 77.78% | 5 | 11 | 5 |
| Robert Morrow | 6 | 22.22% | 0 | 1 | 5 |
| Total Votes Cast | 27 | 100.00% | 5 | 12 | 10 |



134

REP United States Representative District 35

| | TOTAL | VOTE % | By Mail | Early Voting | Election Day |
|-----------------------------|-------|--------|---------|--------------|-----------------|
| Jenny Garcia Sharon | 0 | | 0 | 0 | 0 |
| "Guillermo" William Hayward | 0 | | 0 | 0 | 0 |
| Total Votes Cast | 0 | | 0 | 0 | 0 |



135

REP Member State Board of Education, District 5

| | TOTAL | VOTE % | By Mail | Early Voting | Election Day |
|------------------|-------|---------|---------|--------------|-----------------|
| Lani Popp | 62 | 78.48% | 7 | 26 | 29 |
| Robert Morrow | 17 | 21.52% | 1 | 10 | 6 |
| Total Votes Cast | 79 | 100.00% | 8 | 36 | 35 |



137

REP United States Representative District 17


| | TOTAL | VOTE % | By Mail | Early Voting | Election Day |
|------------------|-------|---------|---------|--------------|-----------------|
| Pete Sessions | 208 | 50.12% | 23 | 95 | 90 |
| Renée Swann | 207 | 49.88% | 24 | 94 | 89 |
| Total Votes Cast | 415 | 100.00% | 47 | 189 | 179 |



138

REP Member State Board of Education, District 5

| | TOTAL | VOTE % | By Mail | Early Voting | Election Day |
|------------------|-------|--------|---------|--------------|-----------------|
| Lani Popp | 0 | | 0 | 0 | 0 |
| Robert Morrow | 0 | | 0 | 0 | 0 |
| Total Votes Cast | 0 | | 0 | 0 | 0 |



139

REP United States Representative District 35

| | TOTAL | VOTE % | By Mail | Early Voting | Election Day |
|-----------------------------|-------|---------|---------|--------------|-----------------|
| Jenny Garcia Sharon | 22 | 61.11% | 3 | 8 | 11 |
| "Guillermo" William Hayward | 14 | 38.89% | 0 | 9 | 5 |
| Total Votes Cast | 36 | 100.00% | 3 | 17 | 16 |



142

REP Member State Board of Education, District 5

| | TOTAL | VOTE % | By Mail | Early Voting | Election Day |
|------------------|-------|---------|---------|--------------|-----------------|
| Lani Popp | 0 | 0.00% | 0 | 0 | 0 |
| Robert Morrow | 5 | 100.00% | 0 | 5 | 0 |
| Total Votes Cast | 5 | 100.00% | 0 | 5 | 0 |



145

REP United States Representative District 17

| | TOTAL | VOTE % | By Mail | Early Voting | Election Day |
|------------------|-------|---------|---------|--------------|-----------------|
| Pete Sessions | 34 | 59.65% | 6 | 15 | 13 |
| Renée Swann | 23 | 40.35% | 3 | 8 | 12 |
| Total Votes Cast | 57 | 100.00% | 9 | 23 | 25 |



148

REP United States Representative District 17

| | TOTAL | VOTE % | By Mail | Early Voting | Election Day |
|------------------|-------|---------|---------|--------------|-----------------|
| Pete Sessions | 48 | 50.00% | 12 | 22 | 14 |
| Renée Swann | 48 | 50.00% | 8 | 33 | 7 |
| Total Votes Cast | 96 | 100.00% | 20 | 55 | 21 |



151

REP Member State Board of Education, District 5

| | TOTAL | VOTE % | By Mail | Early Voting | Election Day |
|------------------|-------|---------|---------|--------------|-----------------|
| Lani Popp | 20 | 66.67% | 0 | 13 | 7 |
| Robert Morrow | 10 | 33.33% | 3 | 2 | 5 |
| Total Votes Cast | 30 | 100.00% | 3 | 15 | 12 |



152

REP Member State Board of Education, District 5

| | TOTAL | VOTE % | By Mail | Early Voting | Election Day |
|------------------|-------|---------|---------|--------------|-----------------|
| Lani Popp | 11 | 64.71% | 3 | 6 | 2 |
| Robert Morrow | 6 | 35.29% | 1 | 4 | 1 |
| Total Votes Cast | 17 | 100.00% | 4 | 10 | 3 |



160

REP United States Representative District 17

| | TOTAL | VOTE % | By Mail | Early Voting | Election Day |
|------------------|-------|---------|---------|--------------|-----------------|
| Pete Sessions | 27 | 58.70% | 10 | 12 | 5 |
| Renée Swann | 19 | 41.30% | 2 | 12 | 5 |
| Total Votes Cast | 46 | 100.00% | 12 | 24 | 10 |



161

REP United States Representative District 17

| | TOTAL | VOTE % | By Mail | Early Voting | Election Day |
|------------------|-------|---------|---------|--------------|-----------------|
| Pete Sessions | 23 | 56.10% | 3 | 10 | 10 |
| Renée Swann | 18 | 43.90% | 2 | 9 | 7 |
| Total Votes Cast | 41 | 100.00% | 5 | 19 | 17 |



163

REP United States Representative District 17

| | TOTAL | VOTE % | By Mail | Early Voting | Election Day |
|------------------|-------|---------|---------|--------------|-----------------|
| Pete Sessions | 13 | 61.90% | 2 | 6 | 5 |
| Renée Swann | 8 | 38.10% | 0 | 5 | 3 |
| Total Votes Cast | 21 | 100.00% | 2 | 11 | 8 |



164

REP United States Representative District 35

| | TOTAL | VOTE % | By Mail | Early Voting | Election Day |
|-----------------------------|-------|---------|---------|--------------|-----------------|
| Jenny Garcia Sharon | 11 | 57.89% | 0 | 1 | 10 |
| "Guillermo" William Hayward | 8 | 42.11% | 3 | 2 | 3 |
| Total Votes Cast | 19 | 100.00% | 3 | 3 | 13 |



200

REP Member State Board of Education, District 5

| | TOTAL | VOTE % | By Mail | Early Voting | Election Day |
|------------------|-------|---------|---------|--------------|-----------------|
| Lani Popp | 26 | 63.41% | 5 | 15 | 6 |
| Robert Morrow | 15 | 36.59% | 3 | 3 | 9 |
| Total Votes Cast | 41 | 100.00% | 8 | 18 | 15 |



202

REP Member State Board of Education, District 5

| | TOTAL | VOTE % | By Mail | Early Voting | Election Day |
|------------------|-------|---------|---------|--------------|-----------------|
| Lani Popp | 18 | 72.00% | 1 | 8 | 9 |
| Robert Morrow | 7 | 28.00% | 0 | 2 | 5 |
| Total Votes Cast | 25 | 100.00% | 1 | 10 | 14 |



205

REP United States Representative District 17

| | TOTAL | VOTE % | By Mail | Early Voting | Election Day |
|------------------|-------|---------|---------|--------------|-----------------|
| Pete Sessions | 23 | 56.10% | 6 | 8 | 9 |
| Renée Swann | 18 | 43.90% | 2 | 5 | 11 |
| Total Votes Cast | 41 | 100.00% | 8 | 13 | 20 |



206

REP Member State Board of Education, District 5

| | TOTAL | VOTE % | By Mail | Early Voting | Election Day |
|------------------|-------|---------|---------|--------------|-----------------|
| Lani Popp | 5 | 83.33% | 2 | 1 | 2 |
| Robert Morrow | 1 | 16.67% | 0 | 1 | 0 |
| Total Votes Cast | 6 | 100.00% | 2 | 2 | 2 |



207

REP United States Representative District 17

| | TOTAL | VOTE % | By Mail | Early Voting | Election Day |
|------------------|-------|---------|---------|--------------|-----------------|
| Pete Sessions | 96 | 64.43% | 24 | 40 | 32 |
| Renée Swann | 53 | 35.57% | 7 | 27 | 19 |
| Total Votes Cast | 149 | 100.00% | 31 | 67 | 51 |



208

REP Member State Board of Education, District 5

| | TOTAL | VOTE % | By Mail | Early Voting | Election Day |
|------------------|-------|---------|---------|--------------|-----------------|
| Lani Popp | 2 | 66.67% | 0 | 1 | 1 |
| Robert Morrow | 1 | 33.33% | 0 | 0 | 1 |
| Total Votes Cast | 3 | 100.00% | 0 | 1 | 2 |



209

REP United States Representative District 35

| | TOTAL | VOTE % | By Mail | Early Voting | Election Day |
|-----------------------------|-------|---------|---------|--------------|-----------------|
| Jenny Garcia Sharon | 6 | 60.00% | 0 | 5 | 1 |
| "Guillermo" William Hayward | 4 | 40.00% | 0 | 2 | 2 |
| Total Votes Cast | 10 | 100.00% | 0 | 7 | 3 |



210

REP Member State Board of Education, District 5

| | TOTAL | VOTE % | By Mail | Early Voting | Election Day |
|------------------|-------|---------|---------|--------------|-----------------|
| Lani Popp | 30 | 85.71% | 3 | 18 | 9 |
| Robert Morrow | 5 | 14.29% | 1 | 1 | 3 |
| Total Votes Cast | 35 | 100.00% | 4 | 19 | 12 |



212

REP Member State Board of Education, District 5

| | TOTAL | VOTE % | By Mail | Early Voting | Election Day |
|------------------|-------|---------|---------|--------------|-----------------|
| Lani Popp | 116 | 81.69% | 16 | 38 | 62 |
| Robert Morrow | 26 | 18.31% | 5 | 8 | 13 |
| Total Votes Cast | 142 | 100.00% | 21 | 46 | 75 |



213

REP Member State Board of Education, District 5

| | TOTAL | VOTE % | By Mail | Early Voting | Election Day |
|------------------|-------|--------|---------|--------------|-----------------|
| Lani Popp | 0 | | 0 | 0 | 0 |
| Robert Morrow | 0 | | 0 | 0 | 0 |
| Total Votes Cast | 0 | | 0 | 0 | 0 |



214

REP Member State Board of Education, District 5

| | TOTAL | VOTE % | By Mail | Early Voting | Election Day |
|------------------|-------|---------|---------|--------------|-----------------|
| Lani Popp | 61 | 75.31% | 5 | 32 | 24 |
| Robert Morrow | 20 | 24.69% | 4 | 11 | 5 |
| Total Votes Cast | 81 | 100.00% | 9 | 43 | 29 |



215

REP United States Representative District 17

| | TOTAL | VOTE % | By Mail | Early Voting | Election Day |
|------------------|-------|---------|---------|--------------|-----------------|
| Pete Sessions | 33 | 51.56% | 10 | 12 | 11 |
| Renée Swann | 31 | 48.44% | 2 | 9 | 20 |
| Total Votes Cast | 64 | 100.00% | 12 | 21 | 31 |



216

REP United States Representative District 17

| | TOTAL | VOTE % | By Mail | Early Voting | Election Day |
|------------------|-------|---------|---------|--------------|-----------------|
| Pete Sessions | 29 | 63.04% | 14 | 9 | 6 |
| Renée Swann | 17 | 36.96% | 8 | 4 | 5 |
| Total Votes Cast | 46 | 100.00% | 22 | 13 | 11 |



219

REP United States Representative District 17

| | TOTAL | VOTE % | By Mail | Early Voting | Election Day |
|------------------|-------|---------|---------|--------------|-----------------|
| Pete Sessions | 57 | 61.29% | 19 | 21 | 17 |
| Renée Swann | 36 | 38.71% | 6 | 15 | 15 |
| Total Votes Cast | 93 | 100.00% | 25 | 36 | 32 |



221

REP Member State Board of Education, District 5

| | TOTAL | VOTE % | By Mail | Early Voting | Election Day |
|------------------|-------|---------|---------|--------------|-----------------|
| Lani Popp | 20 | 76.92% | 2 | 6 | 12 |
| Robert Morrow | 6 | 23.08% | 0 | 2 | 4 |
| Total Votes Cast | 26 | 100.00% | 2 | 8 | 16 |



223

REP United States Representative District 35

| | TOTAL | VOTE % | By Mail | Early Voting | Election Day |
|-----------------------------|-------|---------|---------|--------------|-----------------|
| Jenny Garcia Sharon | 5 | 71.43% | 2 | 3 | 0 |
| "Guillermo" William Hayward | 2 | 28.57% | 0 | 0 | 2 |
| Total Votes Cast | 7 | 100.00% | 2 | 3 | 2 |



224

REP United States Representative District 35

| | TOTAL | VOTE % | By Mail | Early Voting | Election Day |
|-----------------------------|-------|--------|---------|--------------|-----------------|
| Jenny Garcia Sharon | 0 | | 0 | 0 | 0 |
| "Guillermo" William Hayward | 0 | | 0 | 0 | 0 |
| Total Votes Cast | 0 | | 0 | 0 | 0 |



225

REP United States Representative District 17

| | TOTAL | VOTE % | By Mail | Early Voting | Election Day |
|------------------|-------|---------|---------|--------------|-----------------|
| Pete Sessions | 39 | 58.21% | 10 | 13 | 16 |
| Renée Swann | 28 | 41.79% | 5 | 10 | 13 |
| Total Votes Cast | 67 | 100.00% | 15 | 23 | 29 |



226

REP United States Representative District 17

| | TOTAL | VOTE % | By Mail | Early Voting | Election Day |
|------------------|-------|---------|---------|--------------|-----------------|
| Pete Sessions | 19 | 59.38% | 3 | 11 | 5 |
| Renée Swann | 13 | 40.62% | 3 | 8 | 2 |
| Total Votes Cast | 32 | 100.00% | 6 | 19 | 7 |



229

REP United States Representative District 17

| | TOTAL | VOTE % | By Mail | Early Voting | Election Day |
|------------------|-------|---------|---------|--------------|-----------------|
| Pete Sessions | 32 | 50.79% | 8 | 9 | 15 |
| Renée Swann | 31 | 49.21% | 3 | 15 | 13 |
| Total Votes Cast | 63 | 100.00% | 11 | 24 | 28 |



232

REP State Representative District 47

| | TOTAL | VOTE % | By Mail | Early Voting | Election Day |
|------------------|-------|---------|---------|--------------|-----------------|
| Justin Berry | 288 | 56.58% | 44 | 162 | 82 |
| Jennifer Fleck | 221 | 43.42% | 13 | 152 | 56 |
| Total Votes Cast | 509 | 100.00% | 57 | 314 | 138 |



233

REP State Representative District 47

| | TOTAL | VOTE % | By Mail | Early Voting | Election Day |
|------------------|-------|---------|---------|--------------|-----------------|
| Justin Berry | 140 | 59.57% | 27 | 75 | 38 |
| Jennifer Fleck | 95 | 40.43% | 15 | 48 | 32 |
| Total Votes Cast | 235 | 100.00% | 42 | 123 | 70 |



234

REP State Representative District 47

| | TOTAL | VOTE % | By Mail | Early Voting | Election Day |
|------------------|-------|---------|---------|--------------|-----------------|
| Justin Berry | 115 | 58.38% | 13 | 56 | 46 |
| Jennifer Fleck | 82 | 41.62% | 18 | 35 | 29 |
| Total Votes Cast | 197 | 100.00% | 31 | 91 | 75 |



235

REP Member State Board of Education, District 5

| | TOTAL | VOTE % | By Mail | Early Voting | Election Day |
|------------------|-------|---------|---------|--------------|-----------------|
| Lani Popp | 18 | 85.71% | 1 | 10 | 7 |
| Robert Morrow | 3 | 14.29% | 0 | 1 | 2 |
| Total Votes Cast | 21 | 100.00% | 1 | 11 | 9 |



236

REP Member State Board of Education, District 5

| | TOTAL | VOTE % | By Mail | Early Voting | Election Day |
|------------------|-------|---------|---------|--------------|-----------------|
| Lani Popp | 39 | 79.59% | 5 | 19 | 15 |
| Robert Morrow | 10 | 20.41% | 0 | 6 | 4 |
| Total Votes Cast | 49 | 100.00% | 5 | 25 | 19 |



244

REP State Representative District 47

| | TOTAL | VOTE % | By Mail | Early Voting | Election Day |
|------------------|-------|---------|---------|--------------|-----------------|
| Justin Berry | 129 | 52.23% | 11 | 76 | 42 |
| Jennifer Fleck | 118 | 47.77% | 6 | 74 | 38 |
| Total Votes Cast | 247 | 100.00% | 17 | 150 | 80 |



245

REP State Representative District 47

| | TOTAL | VOTE % | By Mail | Early Voting | Election Day |
|------------------|-------|---------|---------|--------------|-----------------|
| Justin Berry | 46 | 57.50% | 6 | 30 | 10 |
| Jennifer Fleck | 34 | 42.50% | 2 | 23 | 9 |
| Total Votes Cast | 80 | 100.00% | 8 | 53 | 19 |



250

REP Member State Board of Education, District 5

| | TOTAL | VOTE % | By Mail | Early Voting | Election Day |
|------------------|-------|---------|---------|--------------|-----------------|
| Lani Popp | 53 | 76.81% | 5 | 36 | 12 |
| Robert Morrow | 16 | 23.19% | 1 | 9 | 6 |
| Total Votes Cast | 69 | 100.00% | 6 | 45 | 18 |



251

REP Member State Board of Education, District 5

| | TOTAL | VOTE % | By Mail | Early Voting | Election Day |
|------------------|-------|---------|---------|--------------|-----------------|
| Lani Popp | 38 | 64.41% | 0 | 19 | 19 |
| Robert Morrow | 21 | 35.59% | 0 | 8 | 13 |
| Total Votes Cast | 59 | 100.00% | 0 | 27 | 32 |



254

REP United States Representative District 17

| | TOTAL | VOTE % | By Mail | Early Voting | Election Day |
|------------------|-------|---------|---------|--------------|-----------------|
| Pete Sessions | 61 | 48.41% | 9 | 34 | 18 |
| Renée Swann | 65 | 51.59% | 13 | 31 | 21 |
| Total Votes Cast | 126 | 100.00% | 22 | 65 | 39 |



256

REP Member State Board of Education, District 5

| | TOTAL | VOTE % | By Mail | Early Voting | Election Day |
|------------------|-------|---------|---------|--------------|-----------------|
| Lani Popp | 45 | 80.36% | 6 | 25 | 14 |
| Robert Morrow | 11 | 19.64% | 0 | 8 | 3 |
| Total Votes Cast | 56 | 100.00% | 6 | 33 | 17 |



259

REP United States Representative District 17

| | TOTAL | VOTE % | By Mail | Early Voting | Election Day |
|------------------|-------|---------|---------|--------------|-----------------|
| Pete Sessions | 57 | 66.28% | 9 | 29 | 19 |
| Renée Swann | 29 | 33.72% | 6 | 15 | 8 |
| Total Votes Cast | 86 | 100.00% | 15 | 44 | 27 |



263

REP United States Representative District 17

| | TOTAL | VOTE % | By Mail | Early Voting | Election Day |
|------------------|-------|---------|---------|--------------|-----------------|
| Pete Sessions | 60 | 56.07% | 10 | 29 | 21 |
| Renée Swann | 47 | 43.93% | 5 | 23 | 19 |
| Total Votes Cast | 107 | 100.00% | 15 | 52 | 40 |



266

REP Member State Board of Education, District 5

| | TOTAL | VOTE % | By Mail | Early Voting | Election Day |
|------------------|-------|---------|---------|--------------|-----------------|
| Lani Popp | 18 | 81.82% | 3 | 12 | 3 |
| Robert Morrow | 4 | 18.18% | 0 | 1 | 3 |
| Total Votes Cast | 22 | 100.00% | 3 | 13 | 6 |



267

REP United States Representative District 17

| | TOTAL | VOTE % | By Mail | Early Voting | Election Day |
|------------------|-------|---------|---------|--------------|-----------------|
| Pete Sessions | 34 | 61.82% | 7 | 19 | 8 |
| Renée Swann | 21 | 38.18% | 2 | 14 | 5 |
| Total Votes Cast | 55 | 100.00% | 9 | 33 | 13 |



273

REP Member State Board of Education, District 5

| | TOTAL | VOTE % | By Mail | Early Voting | Election Day |
|------------------|-------|---------|---------|--------------|-----------------|
| Lani Popp | 43 | 70.49% | 16 | 12 | 15 |
| Robert Morrow | 18 | 29.51% | 8 | 3 | 7 |
| Total Votes Cast | 61 | 100.00% | 24 | 15 | 22 |



274

REP Member State Board of Education, District 5

| | TOTAL | VOTE % | By Mail | Early Voting | Election Day |
|------------------|-------|---------|---------|--------------|-----------------|
| Lani Popp | 9 | 69.23% | 1 | 6 | 2 |
| Robert Morrow | 4 | 30.77% | 0 | 3 | 1 |
| Total Votes Cast | 13 | 100.00% | 1 | 9 | 3 |



275

REP Member State Board of Education, District 5

| | TOTAL | VOTE % | By Mail | Early Voting | Election Day |
|------------------|-------|---------|---------|--------------|-----------------|
| Lani Popp | 17 | 85.00% | 0 | 8 | 9 |
| Robert Morrow | 3 | 15.00% | 1 | 0 | 2 |
| Total Votes Cast | 20 | 100.00% | 1 | 8 | 11 |



277

REP Member State Board of Education, District 5

| | TOTAL | VOTE % | By Mail | Early Voting | Election Day |
|------------------|-------|---------|---------|--------------|-----------------|
| Lani Popp | 12 | 85.71% | 0 | 8 | 4 |
| Robert Morrow | 2 | 14.29% | 0 | 0 | 2 |
| Total Votes Cast | 14 | 100.00% | 0 | 8 | 6 |



301

REP Member State Board of Education, District 5

| | TOTAL | VOTE % | By Mail | Early Voting | Election Day |
|------------------|-------|---------|---------|--------------|-----------------|
| Lani Popp | 28 | 71.79% | 7 | 11 | 10 |
| Robert Morrow | 11 | 28.21% | 0 | 4 | 7 |
| Total Votes Cast | 39 | 100.00% | 7 | 15 | 17 |



302

REP Member State Board of Education, District 5

Vote For 1

| | TOTAL | VOTE % | By Mail | Early Voting | Election Day |
|------------------|-------|---------|---------|--------------|-----------------|
| Lani Popp | 184 | 75.41% | 27 | 95 | 62 |
| Robert Morrow | 60 | 24.59% | 5 | 33 | 22 |
| Total Votes Cast | 244 | 100.00% | 32 | 128 | 84 |

REP State Representative District 47

| | | TOTAL | VOTE % | By Mail Earl | y Voting | Election Day |
|------------------|----|-------|---------|--------------|----------|-----------------|
| Justin Berry | | 114 | 45.06% | 20 | 55 | 39 |
| Jennifer Fleck | 79 | 139 | 54.94% | 15 | 75 | 49 |
| Total Votes Cast | | 253 | 100.00% | 35 | 130 | 88 |

303

REP Member State Board of Education, District 5

Vote For 1

| | TOTAL | VOTE % | By Mail | Early Voting | Election Day |
|------------------|-------|---------|---------|--------------|-----------------|
| Lani Popp | 175 | 75.43% | 22 | 91 | 62 |
| Robert Morrow | 57 | 24.57% | 6 | 28 | 23 |
| Total Votes Cast | 232 | 100.00% | 28 | 119 | 85 |

REP State Representative District 47

| | TOTAL | VOTE % | By Mail Early | / Voting | Election Day |
|------------------|-------|---------|---------------|----------|-----------------|
| Justin Berry | 139 | 57.20% | 16 | 71 | 52 |
| Jennifer Fleck | 104 | 42.80% | 12 | 53 | 39 |
| Total Votes Cast | 243 | 100.00% | 28 | 124 | 91 |

304

REP Member State Board of Education, District 5

Vote For 1

| | TOTAL | VOTE % | By Mail | Early Voting | Election Day |
|------------------|-------|---------|---------|--------------|-----------------|
| Lani Popp | 210 | 84.34% | 27 | 111 | 72 |
| Robert Morrow | 39 | 15.66% | 4 | 22 | 13 |
| Total Votes Cast | 249 | 100.00% | 31 | 133 | 85 |

REP State Representative District 47

| | | TOTAL | VOTE % | By Mail Earl | y Voting | Election Day |
|------------------|---|-------|---------|--------------|----------|-----------------|
| Justin Berry | | 114 | 44.71% | 17 | 56 | 41 |
| Jennifer Fleck | | 141 | 55.29% | 13 | 82 | 46 |
| Total Votes Cast | - | 255 | 100.00% | 30 | 138 | 87 |

305

REP United States Representative District 17

| | TOTAL | VOTE % | By Mail | Early Voting | Election Day |
|------------------|-------|---------|---------|--------------|-----------------|
| Pete Sessions | 1 | 50.00% | 0 | 1 | 0 |
| Renée Swann | 1 | 50.00% | 0 | 1 | 0 |
| Total Votes Cast | 2 | 100.00% | 0 | 2 | 0 |



306

REP State Representative District 47

| | TOTAL | VOTE % | By Mail | Early Voting | Election Day |
|------------------|-------|---------|---------|--------------|-----------------|
| Justin Berry | 203 | 51.13% | 32 | 99 | 72 |
| Jennifer Fleck | 194 | 48.87% | 22 | 105 | 67 |
| Total Votes Cast | 397 | 100.00% | 54 | 204 | 139 |



307

REP Member State Board of Education, District 5

| | TOTAL | VOTE % | By Mail | Early Voting | Election Day |
|------------------|-------|---------|---------|--------------|-----------------|
| Lani Popp | 28 | 73.68% | 9 | 14 | 5 |
| Robert Morrow | 10 | 26.32% | 1 | 4 | 5 |
| Total Votes Cast | 38 | 100.00% | 10 | 18 | 10 |



308

REP State Representative District 47

| | TOTAL | VOTE % | By Mail | Early Voting | Election Day |
|------------------|-------|---------|---------|--------------|-----------------|
| Justin Berry | 374 | 49.02% | 41 | 200 | 133 |
| Jennifer Fleck | 389 | 50.98% | 24 | 216 | 149 |
| Total Votes Cast | 763 | 100.00% | 65 | 416 | 282 |



309

REP Member State Board of Education, District 5

| | TOTAL | VOTE % | By Mail | Early Voting | Election Day |
|------------------|-------|---------|---------|--------------|-----------------|
| Lani Popp | 54 | 75.00% | 4 | 27 | 23 |
| Robert Morrow | 18 | 25.00% | 1 | 7 | 10 |
| Total Votes Cast | 72 | 100.00% | 5 | 34 | 33 |



310

REP Member State Board of Education, District 5

Vote For 1

| | TOTAL | VOTE % | By Mail | Early Voting | Election Day |
|------------------|-------|---------|---------|--------------|-----------------|
| Lani Popp | 201 | 68.14% | 38 | 105 | 58 |
| Robert Morrow | 94 | 31.86% | 5 | 52 | 37 |
| Total Votes Cast | 295 | 100.00% | 43 | 157 | 95 |

REP State Representative District 47

| | TOTAL | VOTE % | By Mail Earl | | ection Day |
|------------------|-------------|---------|--------------|-----|---------------|
| Justin Berry | 185 | 59.49% | 33 | 96 | 56 |
| Jennifer Fleck | 126 | 40.51% | 11 | 72 | 43 |
| Total Votes Cast | (§ (§ 311 - | 100.00% | 44 | 168 | 99 |

311

REP Member State Board of Education, District 5

| | TOTAL | VOTE % | By Mail | Early Voting | Election Day |
|------------------|-------|---------|---------|--------------|-----------------|
| Lani Popp | 20 | 71.43% | 0 | 11 | 9 |
| Robert Morrow | 8 | 28.57% | 0 | 4 | 4 |
| Total Votes Cast | 28 | 100.00% | 0 | 15 | 13 |



312

REP State Representative District 47

| | TOTAL | VOTE % | By Mail | Early Voting | Election Day |
|------------------|-------|---------|---------|--------------|-----------------|
| Justin Berry | 116 | 61.05% | 15 | 52 | 49 |
| Jennifer Fleck | 74 | 38.95% | 7 | 49 | 18 |
| Total Votes Cast | 190 | 100.00% | 22 | 101 | 67 |



313

REP Member State Board of Education, District 5

| | TOTAL | VOTE % | By Mail | Early Voting | Election Day |
|------------------|-------|---------|---------|--------------|-----------------|
| Lani Popp | 1 | 100.00% | 1 | 0 | 0 |
| Robert Morrow | 0 | 0.00% | 0 | 0 | 0 |
| Total Votes Cast | 1 | 100.00% | 1 | 0 | 0 |



314

REP Member State Board of Education, District 5

Vote For 1

| | TOTAL | VOTE % | By Mail | Early Voting | Election Day |
|------------------|-------|---------|---------|--------------|-----------------|
| Lani Popp | 323 | 78.21% | 76 | 150 | 97 |
| Robert Morrow | 90 | 21.79% | 15 | 39 | 36 |
| Total Votes Cast | 413 | 100.00% | 91 | 189 | 133 |

REP State Representative District 47

| | i | OTAL | VOTE % | By Mail Ea | rly Voting | Election Day |
|------------------|-----|------|---------|------------|------------|-----------------|
| Justin Berry | | 259 | 60.23% | 62 | 108 | 89 |
| Jennifer Fleck | 797 | 171 | 39.77% | 35 | 85 | 51 |
| Total Votes Cast | | 430 | 100.00% | 97 | 193 | 140 |

315

REP Member State Board of Education, District 5

Vote For 1

| | TOTAL | VOTE % | By Mail | Early Voting | Election Day |
|------------------|-------|---------|---------|--------------|-----------------|
| Lani Popp | 182 | 77.12% | 19 | 107 | 56 |
| Robert Morrow | 54 | 22.88% | 3 | 25 | 26 |
| Total Votes Cast | 236 | 100.00% | 22 | 132 | 82 |

REP State Representative District 47

| | TOTAL | VOTE % | By Mail Ea | arly Voting | Election Day |
|------------------|-------|---------|------------|-------------|-----------------|
| Justin Berry | 113 | 44.84% | 10 | 61 | 42 |
| Jennifer Fleck | 139 | 55.16% | 14 | 79 | 46 |
| Total Votes Cast | 252 | 100.00% | 24 | 140 | 88 |

316

REP State Representative District 47

| | TOTAL | VOTE % | By Mail | Early Voting | Election Day |
|------------------|-------|---------|---------|--------------|-----------------|
| Justin Berry | 168 | 47.19% | 16 | 95 | 57 |
| Jennifer Fleck | 188 | 52.81% | 5 | 129 | 54 |
| Total Votes Cast | 356 | 100.00% | 21 | 224 | 111 |



317

REP Member State Board of Education, District 5

| | TOTAL | VOTE % | By Mail | Early Voting | Election Day |
|------------------|-------|---------|---------|--------------|-----------------|
| Lani Popp | 80 | 73.39% | 4 | 28 | 48 |
| Robert Morrow | 29 | 26.61% | 7 | 8 | 14 |
| Total Votes Cast | 109 | 100.00% | 11 | 36 | 62 |



318

REP Member State Board of Education, District 5

Vote For 1

| | TOTAL | VOTE % | By Mail | Early Voting | Election Day |
|------------------|-------|---------|---------|--------------|-----------------|
| Lani Popp | 22 | 70.97% | 0 | 9 | 13 |
| Robert Morrow | 9 | 29.03% | 0 | 5 | 4 |
| Total Votes Cast | 31 | 100.00% | 0 | 14 | 17 |

REP State Representative District 47

| | | TOTAL | VOTE % | By Mail | Early Voting | Election Day |
|------------------|----|-------|---------|---------|--------------|-----------------|
| Justin Berry | | 23 | 74.19% | 0 | 11 | 12 |
| Jennifer Fleck | 79 | 8/ | 25.81% | 0 | 3 | 5 |
| Total Votes Cast | | 31 | 100.00% | 0 | 14 | 17 |

319

REP State Representative District 47

| | TOTAL | VOTE % | By Mail | Early Voting | Election Day |
|------------------|-------|---------|---------|--------------|-----------------|
| Justin Berry | 112 | 49.34% | 20 | 49 | 43 |
| Jennifer Fleck | 115 | 50.66% | 18 | 64 | 33 |
| Total Votes Cast | 227 | 100.00% | 38 | 113 | 76 |



320

REP State Representative District 47

| | TOTAL | VOTE % | By Mail | Early Voting | Election Day |
|------------------|-------|---------|---------|--------------|-----------------|
| Justin Berry | 151 | 59.45% | 30 | 67 | 54 |
| Jennifer Fleck | 103 | 40.55% | 10 | 59 | 34 |
| Total Votes Cast | 254 | 100.00% | 40 | 126 | 88 |



324

REP State Representative District 47

| | TOTAL | VOTE % | By Mail | Early Voting | Election Day |
|------------------|-------|---------|---------|--------------|-----------------|
| Justin Berry | 278 | 55.05% | 31 | 166 | 81 |
| Jennifer Fleck | 227 | 44.95% | 17 | 142 | 68 |
| Total Votes Cast | 505 | 100.00% | 48 | 308 | 149 |



325

REP Member State Board of Education, District 5

| | TOTAL | VOTE % | By Mail | Early Voting | Election Day |
|------------------|-------|---------|---------|--------------|-----------------|
| Lani Popp | 5 | 100.00% | 0 | 3 | 2 |
| Robert Morrow | 0 | 0.00% | 0 | 0 | 0 |
| Total Votes Cast | 5 | 100.00% | 0 | 3 | 2 |



328

REP United States Representative District 17

| | TOTAL | VOTE % | By Mail | Early Voting | Election Day |
|------------------|-------|---------|---------|--------------|-----------------|
| Pete Sessions | 83 | 59.71% | 23 | 28 | 32 |
| Renée Swann | 56 | 40.29% | 16 | 23 | 17 |
| Total Votes Cast | 139 | 100.00% | 39 | 51 | 49 |



329

REP Member State Board of Education, District 5

| | TOTAL | VOTE % | By Mail | Early Voting | Election Day |
|------------------|-------|---------|---------|--------------|-----------------|
| Lani Popp | 73 | 73.74% | 5 | 47 | 21 |
| Robert Morrow | 26 | 26.26% | 3 | 10 | 13 |
| Total Votes Cast | 99 | 100.00% | 8 | 57 | 34 |



330

REP Member State Board of Education, District 5

Vote For 1

| | TOTAL | VOTE % | By Mail | Early Voting | Election Day |
|------------------|-------|---------|---------|--------------|-----------------|
| Lani Popp | 174 | 78.38% | 28 | 95 | 51 |
| Robert Morrow | 48 | 21.62% | 1 | 24 | 23 |
| Total Votes Cast | 222 | 100.00% | 29 | 119 | 74 |

REP State Representative District 47

| | TOTAL | VOTE % | By Mail Ea | arly Voting | Election Day |
|------------------|-------|---------|------------|-------------|-----------------|
| Justin Berry | 101 | 43.91% | 14 | 50 | 37 |
| Jennifer Fleck | 129 | 56.09% | 17 | 72 | 40 |
| Total Votes Cast | 230 | 100.00% | 31 | 122 | 77 |

332

REP Member State Board of Education, District 5

| | TOTAL | VOTE % | By Mail | Early Voting | Election Day |
|------------------|-------|---------|---------|--------------|-----------------|
| Lani Popp | 28 | 71.79% | 2 | 10 | 16 |
| Robert Morrow | 11 | 28.21% | 1 | 5 | 5 |
| Total Votes Cast | 39 | 100.00% | 3 | 15 | 21 |



333

REP State Representative District 47

| | TOTAL | VOTE % | By Mail | Early Voting | Election Day |
|------------------|-------|---------|---------|--------------|-----------------|
| Justin Berry | 113 | 51.60% | 14 | 48 | 51 |
| Jennifer Fleck | 106 | 48.40% | 12 | 64 | 30 |
| Total Votes Cast | 219 | 100.00% | 26 | 112 | 81 |



334

REP State Representative District 47

| | TOTAL | VOTE % | By Mail | Early Voting | Election Day |
|------------------|-------|---------|---------|--------------|-----------------|
| Justin Berry | 159 | 57.82% | 44 | 80 | 35 |
| Jennifer Fleck | 116 | 42.18% | 21 | 67 | 28 |
| Total Votes Cast | 275 | 100.00% | 65 | 147 | 63 |



336

REP State Representative District 47

| | TOTAL | VOTE % | By Mail | Early Voting | Election Day |
|------------------|-------|---------|---------|--------------|-----------------|
| Justin Berry | 71 | 52.99% | 12 | 39 | 20 |
| Jennifer Fleck | 63 | 47.01% | 7 | 45 | 11 |
| Total Votes Cast | 134 | 100.00% | 19 | 84 | 31 |



338

REP Member State Board of Education, District 5

Vote For 1

| | TOTAL | VOTE % | By Mail | Early Voting | Election Day |
|------------------|-------|---------|---------|--------------|-----------------|
| Lani Popp | 236 | 73.06% | 25 | 116 | 95 |
| Robert Morrow | 87 | 26.94% | 0 | 43 | 44 |
| Total Votes Cast | 323 | 100.00% | 25 | 159 | 139 |

REP State Representative District 47

| | | TOTAL | VOTE % | By Mail Earl | Election Day | |
|------------------|----|-------|---------|--------------|-----------------|-----|
| Justin Berry | | 198 | 58.06% | 16 | 99 | 83 |
| Jennifer Fleck | 70 | 143 | 41.94% | 11 | 66 | 66 |
| Total Votes Cast | | 341 | 100.00% | 27 | 165 | 149 |

339

REP Member State Board of Education, District 5


| | TOTAL | VOTE % | By Mail | Early Voting | Election Day |
|------------------|-------|---------|---------|--------------|-----------------|
| Lani Popp | 38 | 80.85% | 2 | 29 | 7 |
| Robert Morrow | 9 | 19.15% | 3 | 3 | 3 |
| Total Votes Cast | 47 | 100.00% | 5 | 32 | 10 |



340

REP Member State Board of Education, District 5

| | TOTAL | VOTE % | By Mail | Early Voting | Election Day |
|------------------|-------|---------|---------|--------------|-----------------|
| Lani Popp | 20 | 68.97% | 0 | 11 | 9 |
| Robert Morrow | 9 | 31.03% | 0 | 3 | 6 |
| Total Votes Cast | 29 | 100.00% | 0 | 14 | 15 |



341

REP Member State Board of Education, District 5

| | TOTAL | VOTE % | By Mail | Early Voting | Election Day |
|------------------|-------|---------|---------|--------------|-----------------|
| Lani Popp | 2 | 33.33% | 0 | 0 | 2 |
| Robert Morrow | 4 | 66.67% | 0 | 3 | 1 |
| Total Votes Cast | 6 | 100.00% | 0 | 3 | 3 |



342

REP Member State Board of Education, District 5

| | TOTAL | VOTE % | By Mail | Early Voting | Election Day |
|------------------|-------|---------|---------|--------------|-----------------|
| Lani Popp | 54 | 78.26% | 9 | 23 | 22 |
| Robert Morrow | 15 | 21.74% | 3 | 6 | 6 |
| Total Votes Cast | 69 | 100.00% | 12 | 29 | 28 |



344

REP Member State Board of Education, District 5

| | TOTAL | VOTE % | By Mail | Early Voting | Election Day |
|------------------|-------|---------|---------|--------------|-----------------|
| Lani Popp | 35 | 79.55% | 5 | 15 | 15 |
| Robert Morrow | 9 | 20.45% | 4 | 5 | 0 |
| Total Votes Cast | 44 | 100.00% | 9 | 20 | 15 |



345

REP United States Representative District 17


| | TOTAL | VOTE % | By Mail | Early Voting | Election Day |
|------------------|-------|--------|---------|--------------|-----------------|
| Pete Sessions | 0 | | 0 | 0 | 0 |
| Renée Swann | 0 | | 0 | 0 | 0 |
| Total Votes Cast | 0 | | 0 | 0 | 0 |



346

REP State Representative District 47

| | TOTAL | VOTE % | By Mail | Early Voting | Election Day |
|------------------|-------|---------|---------|--------------|-----------------|
| Justin Berry | 343 | 56.51% | 72 | 188 | 83 |
| Jennifer Fleck | 264 | 43.49% | 29 | 176 | 59 |
| Total Votes Cast | 607 | 100.00% | 101 | 364 | 142 |



347

REP Member State Board of Education, District 5

| | TOTAL | VOTE % | By Mail | Early Voting | Election Day |
|------------------|-------|---------|---------|--------------|-----------------|
| Lani Popp | 119 | 87.50% | 25 | 52 | 42 |
| Robert Morrow | 17 | 12.50% | 6 | 5 | 6 |
| Total Votes Cast | 136 | 100.00% | 31 | 57 | 48 |



349

REP Member State Board of Education, District 5

Vote For 1

| | TOTAL | VOTE % | By Mail | Early Voting | Election Day |
|------------------|-------|---------|---------|--------------|-----------------|
| Lani Popp | 178 | 75.74% | 34 | 82 | 62 |
| Robert Morrow | 57 | 24.26% | 8 | 29 | 20 |
| Total Votes Cast | 235 | 100.00% | 42 | 111 | 82 |

REP State Representative District 47

| | TOTAL | VOTE % | By Mail Earl | y Voting | Election Day |
|------------------|-------|---------|--------------|----------|-----------------|
| Justin Berry | 116 | 47.54% | 28 | 48 | 40 |
| Jennifer Fleck | 128 | 52.46% | 15 | 65 | 48 |
| Total Votes Cast | 244 | 100.00% | 43 | 113 | 88 |

350

REP Member State Board of Education, District 5

| | TOTAL | VOTE % | By Mail | Early Voting | Election Day |
|------------------|-------|---------|---------|--------------|-----------------|
| Lani Popp | 61 | 61.62% | 1 | 35 | 25 |
| Robert Morrow | 38 | 38.38% | 2 | 20 | 16 |
| Total Votes Cast | 99 | 100.00% | 3 | 55 | 41 |



351

REP Member State Board of Education, District 5

| | TOTAL | VOTE % | By Mail | Early Voting | Election Day |
|------------------|-------|---------|---------|--------------|-----------------|
| Lani Popp | 21 | 53.85% | 2 | 10 | 9 |
| Robert Morrow | 18 | 46.15% | 0 | 10 | 8 |
| Total Votes Cast | 39 | 100.00% | 2 | 20 | 17 |



352

REP Member State Board of Education, District 5

| | TOTAL | VOTE % | By Mail | Early Voting | Election Day |
|------------------|-------|---------|---------|--------------|-----------------|
| Lani Popp | 44 | 75.86% | 4 | 23 | 17 |
| Robert Morrow | 14 | 24.14% | 1 | 6 | 7 |
| Total Votes Cast | 58 | 100.00% | 5 | 29 | 24 |



354

REP Member State Board of Education, District 5

| | TOTAL | VOTE % | By Mail | Early Voting | Election Day |
|------------------|-------|---------|---------|--------------|-----------------|
| Lani Popp | 170 | 85.43% | 21 | 103 | 46 |
| Robert Morrow | 29 | 14.57% | 6 | 14 | 9 |
| Total Votes Cast | 199 | 100.00% | 27 | 117 | 55 |



356

REP Member State Board of Education, District 5

| | TOTAL | VOTE % | By Mail | Early Voting | Election Day |
|------------------|-------|---------|---------|--------------|-----------------|
| Lani Popp | 17 | 77.27% | 0 | 8 | 9 |
| Robert Morrow | 5 | 22.73% | 1 | 2 | 2 |
| Total Votes Cast | 22 | 100.00% | 1 | 10 | 11 |



357

REP Member State Board of Education, District 5

| | TOTAL | VOTE % | By Mail | Early Voting | Election Day |
|------------------|-------|---------|---------|--------------|-----------------|
| Lani Popp | 35 | 85.37% | 5 | 11 | 19 |
| Robert Morrow | 6 | 14.63% | 0 | 0 | 6 |
| Total Votes Cast | 41 | 100.00% | 5 | 11 | 25 |



358

REP Member State Board of Education, District 5

| | TOTAL | VOTE % | By Mail | Early Voting | Election Day |
|------------------|-------|---------|---------|--------------|-----------------|
| Lani Popp | 71 | 84.52% | 3 | 45 | 23 |
| Robert Morrow | 13 | 15.48% | 2 | 5 | 6 |
| Total Votes Cast | 84 | 100.00% | 5 | 50 | 29 |



359

REP State Representative District 47

| | TOTAL | VOTE % | By Mail | Early Voting | Election Day |
|------------------|-------|---------|---------|--------------|-----------------|
| Justin Berry | 245 | 61.87% | 18 | 167 | 60 |
| Jennifer Fleck | 151 | 38.13% | 12 | 93 | 46 |
| Total Votes Cast | 396 | 100.00% | 30 | 260 | 106 |



360

REP Member State Board of Education, District 5

Vote For 1

| | TOTAL | VOTE % | By Mail | Early Voting | Election Day |
|------------------|-------|---------|---------|--------------|-----------------|
| Lani Popp | 172 | 81.52% | 17 | 109 | 46 |
| Robert Morrow | 39 | 18.48% | 3 | 22 | 14 |
| Total Votes Cast | 211 | 100.00% | 20 | 131 | 60 |

REP State Representative District 47

| | (| TOTAL | VOTE % | By Mail Early | Voting | Election Day |
|------------------|-----|-------|---------|---------------|--------|-----------------|
| Justin Berry | | 124 | 55.61% | 17 | 75 | 32 |
| Jennifer Fleck | 79/ | 99 | 44.39% | 7 | 61 | 31 |
| Total Votes Cast | | 223 | 100.00% | 24 | 136 | 63 |

361

REP Member State Board of Education, District 5

Vote For 1

| | TOTAL | VOTE % | By Mail | Early Voting | Election Day |
|------------------|-------|---------|---------|--------------|-----------------|
| Lani Popp | 83 | 79.05% | 22 | 35 | 26 |
| Robert Morrow | 22 | 20.95% | 1 | 11 | 10 |
| Total Votes Cast | 105 | 100.00% | 23 | 46 | 36 |

REP State Representative District 47

| | TOTAL | VOTE % | By Mail Earl | y Voting | Election Day |
|------------------|-------|---------|--------------|----------|-----------------|
| Justin Berry | 52 | 48.15% | 15 | 20 | 17 |
| Jennifer Fleck | 56 | 51.85% | 8 | 28 | 20 |
| Total Votes Cast | 108 | 100.00% | 23 | 48 | 37 |

362

REP Member State Board of Education, District 5

| | TOTAL | VOTE % | By Mail | Early Voting | Election Day |
|------------------|-------|---------|---------|--------------|-----------------|
| Lani Popp | 79 | 77.45% | 5 | 43 | 31 |
| Robert Morrow | 23 | 22.55% | 0 | 11 | 12 |
| Total Votes Cast | 102 | 100.00% | 5 | 54 | 43 |



363

REP Member State Board of Education, District 5

| | TOTAL | VOTE % | By Mail | Early Voting | Election Day |
|------------------|-------|---------|---------|--------------|-----------------|
| Lani Popp | 42 | 82.35% | 3 | 24 | 15 |
| Robert Morrow | 9 | 17.65% | 4 | 3 | 2 |
| Total Votes Cast | 51 | 100.00% | 7 | 27 | 17 |



364

REP Member State Board of Education, District 5

| | TOTAL | VOTE % | By Mail | Early Voting | Election Day |
|------------------|-------|---------|---------|--------------|-----------------|
| Lani Popp | 80 | 75.47% | 10 | 43 | 27 |
| Robert Morrow | 26 | 24.53% | 2 | 10 | 14 |
| Total Votes Cast | 106 | 100.00% | 12 | 53 | 41 |



365

REP Member State Board of Education, District 5

Vote For 1

| | TOTAL | VOTE % | By Mail | Early Voting | Election Day |
|------------------|-------|---------|---------|--------------|-----------------|
| Lani Popp | 124 | 76.54% | 23 | 64 | 37 |
| Robert Morrow | 38 | 23.46% | 5 | 18 | 15 |
| Total Votes Cast | 162 | 100.00% | 28 | 82 | 52 |

REP State Representative District 47

| | | TOTAL | VOTE % | By Mail E | arly Voting | Election Day |
|------------------|----|-------|---------|-----------|-------------|-----------------|
| Justin Berry | | 92 | 55.09% | 18 | 41 | 33 |
| Jennifer Fleck | 79 | 75 | 44.91% | 10 | 45 | 20 |
| Total Votes Cast | | 167 | 100.00% | 28 | 86 | 53 |

366

REP Member State Board of Education, District 5

| | TOTAL | VOTE % | By Mail | Early Voting | Election Day |
|------------------|-------|---------|---------|--------------|-----------------|
| Lani Popp | 145 | 84.80% | 19 | 67 | 59 |
| Robert Morrow | 26 | 15.20% | 2 | 11 | 13 |
| Total Votes Cast | 171 | 100.00% | 21 | 78 | 72 |



367

REP Member State Board of Education, District 5

Vote For 1

| | TOTAL | VOTE % | By Mail | Early Voting | Election Day |
|------------------|-------|---------|---------|--------------|-----------------|
| Lani Popp | 326 | 84.24% | 33 | 183 | 110 |
| Robert Morrow | 61 | 15.76% | 2 | 27 | 32 |
| Total Votes Cast | 387 | 100.00% | 35 | 210 | 142 |

REP State Representative District 47

| | | TOTAL | VOTE % | By Mail Earl | y Voting | Election Day |
|------------------|----|-------|---------|--------------|----------|-----------------|
| Justin Berry | | 194 | 48.74% | 20 | 102 | 72 |
| Jennifer Fleck | 79 | 204 | 51.26% | 15 | 116 | 73 |
| Total Votes Cast | | 398 | 100.00% | 35 | 218 | 145 |

368

REP State Representative District 47

| | TOTAL | VOTE % | By Mail | Early Voting | Election Day |
|------------------|-------|---------|---------|--------------|-----------------|
| Justin Berry | 18 | 54.55% | 2 | 13 | 3 |
| Jennifer Fleck | 15 | 45.45% | 0 | 13 | 2 |
| Total Votes Cast | 33 | 100.00% | 2 | 26 | 5 |



369

REP State Representative District 47

| | TOTAL | VOTE % | By Mail | Early Voting | Election Day |
|------------------|-------|---------|---------|--------------|-----------------|
| Justin Berry | 210 | 52.37% | 34 | 88 | 88 |
| Jennifer Fleck | 191 | 47.63% | 18 | 84 | 89 |
| Total Votes Cast | 401 | 100.00% | 52 | 172 | 177 |



370

REP State Representative District 47

| | TOTAL | VOTE % | By Mail | Early Voting | Election Day |
|------------------|-------|---------|---------|--------------|-----------------|
| Justin Berry | 65 | 59.63% | 17 | 12 | 36 |
| Jennifer Fleck | 44 | 40.37% | 8 | 7 | 29 |
| Total Votes Cast | 109 | 100.00% | 25 | 19 | 65 |



371

REP State Representative District 47

| | TOTAL | VOTE % | By Mail | Early Voting | Election Day |
|------------------|-------|---------|---------|--------------|-----------------|
| Justin Berry | 198 | 60.55% | 27 | 118 | 53 |
| Jennifer Fleck | 129 | 39.45% | 10 | 64 | 55 |
| Total Votes Cast | 327 | 100.00% | 37 | 182 | 108 |



372

REP State Representative District 47

| | TOTAL | VOTE % | By Mail | Early Voting | Election Day |
|------------------|-------|---------|---------|--------------|-----------------|
| Justin Berry | 71 | 42.26% | 5 | 27 | 39 |
| Jennifer Fleck | 97 | 57.74% | 4 | 29 | 64 |
| Total Votes Cast | 168 | 100.00% | 9 | 56 | 103 |



373

REP State Representative District 47

| | TOTAL | VOTE % | By Mail | Early Voting | Election Day |
|------------------|-------|---------|---------|--------------|-----------------|
| Justin Berry | 526 | 63.91% | 84 | 342 | 100 |
| Jennifer Fleck | 297 | 36.09% | 41 | 168 | 88 |
| Total Votes Cast | 823 | 100.00% | 125 | 510 | 188 |



374

REP State Representative District 47

| | TOTAL | VOTE % | By Mail | Early Voting | Election Day |
|------------------|-------|---------|---------|--------------|-----------------|
| Justin Berry | 236 | 53.27% | 39 | 103 | 94 |
| Jennifer Fleck | 207 | 46.73% | 12 | 107 | 88 |
| Total Votes Cast | 443 | 100.00% | 51 | 210 | 182 |



375

REP State Representative District 47

| | TOTAL | VOTE % | By Mail | Early Voting | Election Day |
|------------------|-------|---------|---------|--------------|-----------------|
| Justin Berry | 41 | 56.94% | 4 | 9 | 28 |
| Jennifer Fleck | 31 | 43.06% | 3 | 15 | 13 |
| Total Votes Cast | 72 | 100.00% | 7 | 24 | 41 |



401

REP United States Representative District 35

Vote For 1

| | TOTAL | VOTE % | By Mail | Early Voting | Election Day |
|-----------------------------|-------|---------|---------|--------------|-----------------|
| Jenny Garcia Sharon | 23 | 65.71% | 3 | 15 | 5 |
| "Guillermo" William Hayward | 12 | 34.29% | 2 | . 8 | 2 |
| Total Votes Cast | 35 | 100.00% | 5 | 23 | 7 |

REP Member State Board of Education, District 5

| | | TOTAL | VOTE % | By Mail Early | Voting E | lection Day |
|------------------|-----|-------|---------|---------------|----------|----------------|
| Lani Popp | | 24 | 68.57% | 4 | 16 | 4 |
| Robert Morrow | 79/ | 11 | 31.43% | 1 | 7 | 3 |
| Total Votes Cast | | 35 | 100.00% | 5 | 23 | 7 |

402

REP United States Representative District 35

Vote For 1

| | TOTAL | VOTE % | By Mail | Early Voting | Election Day |
|-----------------------------|-------|---------|---------|--------------|-----------------|
| Jenny Garcia Sharon | 29 | 58.00% | 2 | 9 | 18 |
| "Guillermo" William Hayward | 21 | 42.00% | 2 | 9 | 10 |
| Total Votes Cast | 50 | 100.00% | 4 | 18 | 28 |

REP Member State Board of Education, District 5

| | | TOTAL | VOTE % | By Mail Early Voting Election Day | | | |
|------------------|----|-------|---------|-----------------------------------|----|----|--|
| Lani Popp | | 35 | 67.31% | 4 | 10 | 21 | |
| Robert Morrow | 70 | 17 | 32.69% | 0 | 8 | 9 | |
| Total Votes Cast | | 52 | 100.00% | 4 | 18 | 30 | |

403

REP United States Representative District 35

Vote For 1

| | TOTAL | VOTE % | By Mail | Early Voting | Election Day |
|-----------------------------|-------|---------|---------|--------------|-----------------|
| Jenny Garcia Sharon | 13 | 46.43% | 1 | 5 | 7 |
| "Guillermo" William Hayward | 15 | 53.57% | 2 | 2 5 | 8 |
| Total Votes Cast | 28 | 100.00% | 3 | 3 10 | 15 |

REP Member State Board of Education, District 5

| | TOTAL | VOTE % | By Mail Ea | arly Voting | Election Day |
|------------------|-------|---------|------------|-------------|-----------------|
| Lani Popp | 16 | 57.14% | 3 | 6 | 7 |
| Robert Morrow | 12 | 42.86% | 0 | 4 | 8 |
| Total Votes Cast | 28 | 100.00% | 3 | 10 | 15 |

404

REP United States Representative District 35

Vote For 1

| | TOTAL | VOTE % | By Mail | Early Voting | Election Day |
|-----------------------------|-------|---------|---------|--------------|-----------------|
| Jenny Garcia Sharon | 33 | 57.89% | 1 | 12 | 20 |
| "Guillermo" William Hayward | 24 | 42.11% | 3 | 8 | 13 |
| Total Votes Cast | 57 | 100.00% | 4 | 20 | 33 |

REP Member State Board of Education, District 5

| | TOTAL | VOTE % | By Mail Ea | | ection Day |
|------------------|-------|---------|------------|----|---------------|
| Lani Popp | 35 | 61.40% | * 1 | 11 | 23 |
| Robert Morrow | 22 | 38.60% | 3 | 9 | 10 |
| Total Votes Cast | 57 | 100.00% | 4 | 20 | 33 |

405

REP United States Representative District 35

Vote For 1

| | TOTAL | VOTE % | By Mail | Early Voting | Election Day |
|-----------------------------|-------|---------|---------|--------------|-----------------|
| Jenny Garcia Sharon | 18 | 78.26% | 2 | 11 | 5 |
| "Guillermo" William Hayward | 5 | 21.74% | 1 | 2 | 2 |
| Total Votes Cast | 23 | 100.00% | 3 | 13 | 7 |

REP Member State Board of Education, District 5

| | 1 | TOTAL | VOTE % | By Mail Early | Voting E | Election Day |
|------------------|-----|-------|---------|---------------|----------|-----------------|
| Lani Popp | | 16 | 69.57% | 1 | 10 | 5 |
| Robert Morrow | 797 | 7/ | 30.43% | 2 | 3 | 2 |
| Total Votes Cast | | 23 | 100.00% | 3 | 13 | 7 |

406

REP Member State Board of Education, District 5

Vote For 1

| | TOTAL | VOTE % | By Mail | Early Voting | Election Day |
|------------------|-------|---------|---------|--------------|-----------------|
| Lani Popp | 172 | 77.48% | 51 | 73 | 48 |
| Robert Morrow | 50 | 22.52% | 5 | 33 | 12 |
| Total Votes Cast | 222 | 100.00% | 56 | 106 | 60 |

REP State Representative District 47

| | | TOTAL | VOTE % | By Mail E | arly Voting | Election Day |
|------------------|----|-------|---------|-----------|-------------|-----------------|
| Justin Berry | | 136 | 59.65% | 38 | 69 | 29 |
| Jennifer Fleck | 79 | 92 | 40.35% | 19 | 40 | 33 |
| Total Votes Cast | | 228 | 100.00% | 57 | 109 | 62 |

407

REP United States Representative District 35

Vote For 1

| | TOTAL | VOTE % | By Mail | Early Voting | Election Day |
|-----------------------------|-------|---------|---------|--------------|-----------------|
| Jenny Garcia Sharon | 12 | 57.14% | 1 | 3 | 8 |
| "Guillermo" William Hayward | 9 | 42.86% | 0 | 5 | 4 |
| Total Votes Cast | 21 | 100.00% | 1 | 8 | 12 |

REP Member State Board of Education, District 5

| | TOTAL | VOTE % | By Mail Earl | y Voting | Election Day |
|------------------|-------|---------|--------------|----------|-----------------|
| Lani Popp | 14 | 66.67% | 0 | 5 | 9 |
| Robert Morrow | 7 | 33.33% | 1 | 1 | 5 |
| Total Votes Cast | 21 - | 100.00% | 1 | 6 | 14 |

408

REP Member State Board of Education, District 5

| | TOTAL | VOTE % | By Mail | Early Voting | Election Day |
|------------------|-------|---------|---------|--------------|-----------------|
| Lani Popp | 59 | 70.24% | 1 | 22 | 36 |
| Robert Morrow | 25 | 29.76% | 1 | 7 | 17 |
| Total Votes Cast | 84 | 100.00% | 2 | 29 | 53 |



409

REP Member State Board of Education, District 5

| | TOTAL | VOTE % | By Mail | Early Voting | Election Day |
|------------------|-------|---------|---------|--------------|-----------------|
| Lani Popp | 10 | 62.50% | 0 | 8 | 2 |
| Robert Morrow | 6 | 37.50% | 0 | 2 | 4 |
| Total Votes Cast | 16 | 100.00% | 0 | 10 | 6 |



410

REP United States Representative District 35

Vote For 1

| | TOTAL | VOTE % | By Mail | Early Voting | Election Day |
|-----------------------------|-------|---------|---------|--------------|-----------------|
| Jenny Garcia Sharon | 35 | 74.47% | 10 | 18 | 7 |
| "Guillermo" William Hayward | 12 | 25.53% | 0 | 6 | 6 |
| Total Votes Cast | 47 | 100.00% | 10 | 24 | 13 |

REP Member State Board of Education, District 5

| | TOTAL | VOTE % | By Mail | Early Voting | Election Day |
|------------------|-------|---------|---------|--------------|-----------------|
| Lani Popp | 40 | 80.00% | 11 | 20 | 9 |
| Robert Morrow | 10 | 20.00% | 0 | 5 | 5 |
| Total Votes Cast | 50 | 100.00% | 11 | 25 | 14 |

411

REP United States Representative District 35

Vote For 1

| | TOTAL | VOTE % | By Mail | Early Voting | Election Day |
|-----------------------------|-------|---------|---------|--------------|-----------------|
| Jenny Garcia Sharon | 24 | 61.54% | 4 | 16 | 4 |
| "Guillermo" William Hayward | 15 | 38.46% | 2 | 10 | 3 |
| Total Votes Cast | 39 | 100.00% | 6 | 26 | 7 |

REP Member State Board of Education, District 5

| | TOTAL | VOTE % | By Mail Early \ | | ection Day |
|------------------|-------|---------|-----------------|----|---------------|
| Lani Popp | 2! | 64.10% | 4 | 16 | 5 |
| Robert Morrow | 14 | 35.90% | 2 | 10 | 2 |
| Total Votes Cast | 39 | 100.00% | 6 | 26 | 7 |

412

REP Member State Board of Education, District 5

| | TOTAL | VOTE % | By Mail | Early Voting | Election Day |
|------------------|-------|--------|---------|--------------|-----------------|
| Lani Popp | 0 | | 0 | 0 | 0 |
| Robert Morrow | 0 | | 0 | 0 | 0 |
| Total Votes Cast | 0 | | 0 | 0 | 0 |



413

REP United States Representative District 35

Vote For 1

| | TOTAL | VOTE % | By Mail | Early Voting | Election Day |
|-----------------------------|-------|---------|---------|--------------|-----------------|
| Jenny Garcia Sharon | 13 | 59.09% | 2 | 5 | 6 |
| "Guillermo" William Hayward | 9 | 40.91% | 0 | 2 | 7 |
| Total Votes Cast | 22 | 100.00% | 2 | 7 | 13 |

REP Member State Board of Education, District 5

| | | TOTAL | VOTE % | By Mail | Early Voting | Election Day |
|------------------|----|-------|---------|---------|--------------|-----------------|
| Lani Popp | | 13 | 56.52% | * 1 | 5 | 7 |
| Robert Morrow | 70 | 10 | 43.48% | 1 | 3 | 6 |
| Total Votes Cast | | 23 | 100.00% | | 2 8 | 13 |

414

REP United States Representative District 35

Vote For 1

| | TOTAL | VOTE % | By Mail | Early Voting | Election Day |
|-----------------------------|-------|---------|---------|--------------|-----------------|
| Jenny Garcia Sharon | 49 | 62.03% | 6 | 26 | 17 |
| "Guillermo" William Hayward | 30 | 37.97% | 3 | 12 | 15 |
| Total Votes Cast | 79 | 100.00% | 9 | 38 | 32 |

REP Member State Board of Education, District 5

| | Ţ | OTAL | VOTE % | By Mail Early | Voting | Election Day |
|------------------|-----|------|---------|---------------|---------------|-----------------|
| Lani Popp | | 66 | 79.52% | 10 | 28 | 28 |
| Robert Morrow | 797 | 17 | 20.48% | 0 | 12 | 5 |
| Total Votes Cast | | 83 | 100.00% | 10 | 40 | 33 |

415

REP United States Representative District 35

Vote For 1

| | TOTAL | VOTE % | By Mail | Early Voting | Election Day |
|-----------------------------|-------|---------|---------|--------------|-----------------|
| Jenny Garcia Sharon | 19 | 55.88% | 0 | 9 | 10 |
| "Guillermo" William Hayward | 15 | 44.12% | 0 | 8 | 7 |
| Total Votes Cast | 34 | 100.00% | 0 | 17 | 17 |

REP Member State Board of Education, District 5

| | ТОТА | | VOTE % | By Mail | Early Voting | Election Day |
|------------------|------|----|---------|---------|--------------|-----------------|
| Lani Popp | | 23 | 71.88% | 4 0 | 10 | 13 |
| Robert Morrow | | 9 | 28.12% | C | 5 | 4 |
| Total Votes Cast | | 32 | 100.00% | 0 | 15 | 17 |

416

REP Member State Board of Education, District 5

| | TOTAL | VOTE % | By Mail | Early Voting | Election Day |
|------------------|-------|---------|---------|--------------|-----------------|
| Lani Popp | 4 | 40.00% | 0 | 4 | 0 |
| Robert Morrow | 6 | 60.00% | 0 | 0 | 6 |
| Total Votes Cast | 10 | 100.00% | 0 | 4 | 6 |



417

REP United States Representative District 35

Vote For 1

| | TOTAL | VOTE % | By Mail | Early Voting | Election Day |
|-----------------------------|-------|---------|---------|--------------|-----------------|
| Jenny Garcia Sharon | 30 | 62.50% | 3 | 18 | 9 |
| "Guillermo" William Hayward | 18 | 37.50% | 0 | 11 | 7 |
| Total Votes Cast | 48 | 100.00% | 3 | 29 | 16 |

REP Member State Board of Education, District 5

Vote For 1

| Lani Popp 32 58.18% 4 19 9 |
|-------------------------------------|
| |
| Robert Morrow 23 41.82% 1 14 8 |
| Total Votes Cast 55 100.00% 5 33 17 |

REP State Representative District 47

| | TOTAL | VOTE % | By Mail | Early Voting | Election Day |
|------------------|-------|---------|---------|--------------|-----------------|
| Justin Berry | 42 | 75.00% | 9 | 5 28 | 9 |
| Jennifer Fleck | 14 | 25.00% | | 5 | 9 |
| Total Votes Cast | 56 | 100.00% | 5 1 | 33 | 18 |

418

REP Member State Board of Education, District 5

| | TOTAL | VOTE % | By Mail | Early Voting | Election Day |
|------------------|-------|---------|---------|--------------|-----------------|
| Lani Popp | 0 | 0.00% | 0 | 0 | 0 |
| Robert Morrow | 1 | 100.00% | 0 | 1 | 0 |
| Total Votes Cast | 1 | 100.00% | 0 | 1 | 0 |



419

REP Member State Board of Education, District 5

| | TOTAL | VOTE % | By Mail | Early Voting | Election Day |
|------------------|-------|---------|---------|--------------|-----------------|
| Lani Popp | 9 | 64.29% | 0 | 1 | 8 |
| Robert Morrow | 5 | 35.71% | 2 | 2 | 1 |
| Total Votes Cast | 14 | 100.00% | 2 | 3 | 9 |



420

REP Member State Board of Education, District 5

| | TOTAL | VOTE % | By Mail | Early Voting | Election Day |
|------------------|-------|---------|---------|--------------|-----------------|
| Lani Popp | 21 | 72.41% | 2 | 13 | 6 |
| Robert Morrow | 8 | 27.59% | 0 | 5 | 3 |
| Total Votes Cast | 29 | 100.00% | 2 | 18 | 9 |



421

REP Member State Board of Education, District 5

| | TOTAL | VOTE % | By Mail | Early Voting | Election Day |
|------------------|-------|---------|---------|--------------|-----------------|
| Lani Popp | 13 | 72.22% | 2 | 8 | 3 |
| Robert Morrow | 5 | 27.78% | 0 | 1 | 4 |
| Total Votes Cast | 18 | 100.00% | 2 | 9 | 7 |



422

REP Member State Board of Education, District 5

| | TOTAL | VOTE % | By Mail | Early Voting | Election Day |
|------------------|-------|---------|---------|--------------|-----------------|
| Lani Popp | 12 | 85.71% | 1 | 4 | 7 |
| Robert Morrow | 2 | 14.29% | 0 | 0 | 2 |
| Total Votes Cast | 14 | 100.00% | 1 | 4 | 9 |



423

REP United States Representative District 35

Vote For 1

| | TOTAL | VOTE % | By Mail | Early Voting | Election Day |
|-----------------------------|-------|---------|---------|--------------|-----------------|
| Jenny Garcia Sharon | 12 | 60.00% | 1 | 8 | 3 |
| "Guillermo" William Hayward | 8 | 40.00% | 1 | 5 | 2 |
| Total Votes Cast | 20 | 100.00% | 2 | 13 | 5 |

REP Member State Board of Education, District 5

| | | TOTAL | VOTE % | By Mail | Early Voting | Election Day |
|------------------|----|-------|---------|---------|--------------|-----------------|
| Lani Popp | | 14 | 63.64% | 7 1 | 12 | 1 |
| Robert Morrow | 79 | 8 | 36.36% | 1 | 3 | 4 |
| Total Votes Cast | | 22 | 100.00% | 2 | 15 | 5 |

424

REP Member State Board of Education, District 5

| | TOTAL | VOTE % | By Mail | Early Voting | Election Day |
|------------------|-------|---------|---------|--------------|-----------------|
| Lani Popp | 16 | 66.67% | 1 | 4 | 11 |
| Robert Morrow | 8 | 33.33% | 1 | 6 | 1 |
| Total Votes Cast | 24 | 100.00% | 2 | 10 | 12 |



425

REP United States Representative District 35

Vote For 1

| | TOTAL | VOTE % | By Mail | Early Voting | Election Day |
|-----------------------------|-------|---------|---------|--------------|-----------------|
| Jenny Garcia Sharon | 6 | 50.00% | 0 | 4 | 2 |
| "Guillermo" William Hayward | 6 | 50.00% | 2 | 1 | 3 |
| Total Votes Cast | 12 | 100.00% | 2 | 5 | 5 |

REP Member State Board of Education, District 5

| | TOTAL | VOTE % | By Mail Ea | rly Voting | Election Day |
|------------------|-----------|---------|------------|------------|-----------------|
| Lani Popp | 9 | 69.23% | 2 | 3 | 4 |
| Robert Morrow | 4 | 30.77% | 0 | 2 | 2 |
| Total Votes Cast | (3)(3) 13 | 100.00% | 2 | 5 | 6 |

426

REP United States Representative District 35

Vote For 1

| | TOTAL | VOTE % | By Mail | Early Voting | Election Day |
|-----------------------------|-------|---------|---------|--------------|-----------------|
| Jenny Garcia Sharon | 4 | 44.44% | 1 | 0 | 3 |
| "Guillermo" William Hayward | 5 | 55.56% | C |) 2 | 3 |
| Total Votes Cast | 9 | 100.00% | 1 | 2 | 6 |

REP Member State Board of Education, District 5

| | į | OTAL | VOTE % | By Mail Earl | y Voting | Election Day |
|------------------|-----|------|---------|--------------|----------|-----------------|
| Lani Popp | | 7 | 70.00% | 1 | 0 | 6 |
| Robert Morrow | 797 | 3 | 30.00% | 0 | 2 | 1 |
| Total Votes Cast | | 10 — | 100.00% | 1 | 2 | 7 |

427

REP United States Representative District 35

Vote For 1

| | TOTAL | VOTE % | By Mail | Early Voting | Election Day |
|-----------------------------|-------|---------|---------|--------------|-----------------|
| Jenny Garcia Sharon | 9 | 50.00% | 0 | 5 | 4 |
| "Guillermo" William Hayward | 9 | 50.00% | 2 | 4 | 3 |
| Total Votes Cast | 18 | 100.00% | 2 | 9 | 7 |

REP Member State Board of Education, District 5

| | TOTAL | VOTE % | By Mail Early \ | /oting | Election Day |
|------------------|-------|---------|-----------------|--------|-----------------|
| Lani Popp | 14 | 77.78% | 1 | 8 | 5 |
| Robert Morrow | 4/ | 22.22% | 1 | 1 | 2 |
| Total Votes Cast | 18 | 100.00% | 2 | 9 | 7 |

428

REP Member State Board of Education, District 5

| | TOTAL | VOTE % | By Mail | Early Voting | Election Day |
|------------------|-------|---------|---------|--------------|-----------------|
| Lani Popp | 26 | 72.22% | 6 | 14 | 6 |
| Robert Morrow | 10 | 27.78% | 2 | 4 | 4 |
| Total Votes Cast | 36 | 100.00% | 8 | 18 | 10 |



429

REP United States Representative District 35

Vote For 1

| | TOTAL | VOTE % | By Mail | Early Voting | Election Day |
|-----------------------------|-------|---------|---------|--------------|-----------------|
| Jenny Garcia Sharon | 32 | 66.67% | 0 | 13 | 19 |
| "Guillermo" William Hayward | 16 | 33.33% | 0 | 11 | 5 |
| Total Votes Cast | 48 | 100.00% | 0 | 24 | 24 |

REP Member State Board of Education, District 5

| | TOTAL | VOTE % | By Mail Early | Voting E | lection Day |
|------------------|-------|---------|---------------|----------|----------------|
| Lani Popp | 35 | 70.00% | 0 | 18 | 17 |
| Robert Morrow | 15 | 30.00% | 0 | 7 | 8 |
| Total Votes Cast | 50 | 100.00% | 0 | 25 | 25 |

430

REP Member State Board of Education, District 5

| | TOTAL | VOTE % | By Mail | Early Voting | Election Day |
|------------------|-------|---------|---------|--------------|-----------------|
| Lani Popp | 6 | 100.00% | 1 | 5 | 0 |
| Robert Morrow | 0 | 0.00% | 0 | 0 | 0 |
| Total Votes Cast | 6 | 100.00% | 1 | 5 | 0 |



431

REP Member State Board of Education, District 5

| | TOTAL | VOTE % | By Mail | Early Voting | Election Day |
|------------------|-------|---------|---------|--------------|-----------------|
| Lani Popp | 28 | 75.68% | 1 | 13 | 14 |
| Robert Morrow | 9 | 24.32% | 1 | 5 | 3 |
| Total Votes Cast | 37 | 100.00% | 2 | 18 | 17 |



432

REP Member State Board of Education, District 5

| | TOTAL | VOTE % | By Mail | Early Voting | Election Day |
|------------------|-------|--------|---------|--------------|-----------------|
| Lani Popp | 0 | | 0 | 0 | 0 |
| Robert Morrow | 0 | | 0 | 0 | 0 |
| Total Votes Cast | 0 | | 0 | 0 | 0 |



433

REP Member State Board of Education, District 5

| | TOTAL | VOTE % | By Mail | Early Voting | Election Day |
|------------------|-------|---------|---------|--------------|-----------------|
| Lani Popp | 4 | 50.00% | 0 | 1 | 3 |
| Robert Morrow | 4 | 50.00% | 1 | 1 | 2 |
| Total Votes Cast | 8 | 100.00% | 1 | 2 | 5 |



434

REP Member State Board of Education, District 5


| | TOTAL | VOTE % | By Mail | Early Voting | Election Day |
|------------------|-------|--------|---------|--------------|-----------------|
| Lani Popp | 0 | | 0 | 0 | 0 |
| Robert Morrow | 0 | | 0 | 0 | 0 |
| Total Votes Cast | 0 | | 0 | 0 | 0 |



435

REP Member State Board of Education, District 5

| | TOTAL | VOTE % | By Mail | Early Voting | Election Day |
|------------------|-------|---------|---------|--------------|-----------------|
| Lani Popp | 86 | 71.07% | 11 | 47 | 28 |
| Robert Morrow | 35 | 28.93% | 3 | 20 | 12 |
| Total Votes Cast | 121 | 100.00% | 14 | 67 | 40 |



436

REP United States Representative District 35

Vote For 1

| | TOTAL | VOTE % | By Mail | Early Voting | Election Day |
|-----------------------------|-------|---------|---------|--------------|-----------------|
| Jenny Garcia Sharon | 1 | 100.00% | 1 | 0 | 0 |
| "Guillermo" William Hayward | 0 | 0.00% | 0 | 0 | 0 |
| Total Votes Cast | 1 | 100.00% | 1 | 0 | 0 |

REP Member State Board of Education, District 5

| | TOTAL | VOTE % | By Mail | Early Voting | Election Day |
|------------------|---------|---------|---------|--------------|-----------------|
| Lani Popp | 0 | 0.00% | 0 | 0 | 0 |
| Robert Morrow | 1 | 100.00% | 1 | 0 | 0 |
| Total Votes Cast | (§(§) 1 | 100.00% | 1 | 0 | 0 |

437

REP Member State Board of Education, District 5

| | TOTAL | VOTE % | By Mail | Early Voting | Election Day |
|------------------|-------|---------|---------|--------------|-----------------|
| Lani Popp | 11 | 57.89% | 2 | 6 | 3 |
| Robert Morrow | 8 | 42.11% | 0 | 4 | 4 |
| Total Votes Cast | 19 | 100.00% | 2 | 10 | 7 |



438

REP United States Representative District 35

Vote For 1

| | TOTAL | VOTE % | By Mail | Early Voting | Election Day |
|-----------------------------|-------|---------|---------|--------------|-----------------|
| Jenny Garcia Sharon | 4 | 50.00% | 3 | 3 1 | 0 |
| "Guillermo" William Hayward | 4 | 50.00% | 1 | 1 | 2 |
| Total Votes Cast | 8 | 100.00% | 4 | 2 | 2 |

REP Member State Board of Education, District 5

| | TOTAL | VOTE % | By Mail Ear | ly Voting Elect | |
|------------------|-------|---------|-------------|-----------------|---|
| Lani Popp | 4 | 50.00% | 1 | 2 | 1 |
| Robert Morrow | 4 | 50.00% | 3 | 0 | 1 |
| Total Votes Cast | 8 | 100.00% | 4 | 2 | 2 |

439

REP United States Representative District 35

Vote For 1

| | TOTAL | VOTE % | By Mail | Early Voting | Election Day |
|-----------------------------|-------|---------|---------|--------------|-----------------|
| Jenny Garcia Sharon | 17 | 80.95% | C | 11 | 6 |
| "Guillermo" William Hayward | 4 | 19.05% | C | 1 | 3 |
| Total Votes Cast | 21 | 100.00% | O | 12 | 9 |

REP Member State Board of Education, District 5

| | TOTAL | VOTE % | By Mail Early | | ection Day |
|------------------|-------|---------|---------------|----|---------------|
| Lani Popp | 13 | 65.00% | 4 0 | 7 | 6 |
| Robert Morrow | 7 | 35.00% | 0 | 5 | 2 |
| Total Votes Cast | 20 | 100.00% | 0 | 12 | 8 |

440

REP United States Representative District 35

Vote For 1

| | TOTAL | VOTE % | By Mail | Early Voting | Election Day |
|-----------------------------|-------|---------|---------|--------------|-----------------|
| Jenny Garcia Sharon | 9 | 56.25% | 2 | 2 | 5 |
| "Guillermo" William Hayward | 7 | 43.75% | 3 | 3 | 1 |
| Total Votes Cast | 16 | 100.00% | 5 | 5 | 6 |

REP Member State Board of Education, District 5

| | TOTAL | VOTE % | By Mail Early | | ection Day |
|------------------|--------|---------|---------------|---|---------------|
| Lani Popp | 11 | 68.75% | 2 | 5 | 4 |
| Robert Morrow | 5 | 31.25% | 3 | 0 | 2 |
| Total Votes Cast | 000 16 | 100.00% | 5 | 5 | 6 |

441

REP United States Representative District 35

Vote For 1

| | TOTAL | VOTE % | By Mail | Early Voting | Election Day |
|-----------------------------|-------|---------|---------|--------------|-----------------|
| Jenny Garcia Sharon | 16 | 40.00% | 2 | 4 | 10 |
| "Guillermo" William Hayward | 24 | 60.00% | 2 | 10 | 12 |
| Total Votes Cast | 40 | 100.00% | 4 | 14 | 22 |

REP Member State Board of Education, District 5

| | TOTAL | VOTE % | By Mail Ear | ly Voting E | lection Day |
|------------------|-------|---------|-------------|-------------|----------------|
| Lani Popp | 25 | 59.52% | 4 | 6 | 15 |
| Robert Morrow | 17 | 40.48% | 0 | 8 | 9 |
| Total Votes Cast | 0 42 | 100.00% | 4 | 14 | 24 |

442

REP United States Representative District 35

Vote For 1

| | TOTAL | VOTE % | By Mail | Early Voting | Election Day |
|-----------------------------|-------|---------|---------|--------------|-----------------|
| Jenny Garcia Sharon | 4 | 57.14% | C | 2 | 2 |
| "Guillermo" William Hayward | 3 | 42.86% | 1 | 2 | 0 |
| Total Votes Cast | 7 | 100.00% | 1 | 4 | 2 |

REP Member State Board of Education, District 5

| | 1 | OTAL | VOTE % | By Mail Early | | ection Day |
|------------------|-----|------|---------|---------------|---|---------------|
| Lani Popp | | 5 | 55.56% | 0 | 4 | 1 |
| Robert Morrow | 797 | 4 | 44.44% | 1 | 1 | 2 |
| Total Votes Cast | | 9 — | 100.00% | 1 | 5 | 3 |

443

REP United States Representative District 35

Vote For 1

| | TOTAL | VOTE % | By Mail | Early Voting | Election Day |
|-----------------------------|-------|---------|---------|--------------|-----------------|
| Jenny Garcia Sharon | 28 | 70.00% | 2 | 12 | 14 |
| "Guillermo" William Hayward | 12 | 30.00% | 1 | 5 | 6 |
| Total Votes Cast | 40 | 100.00% | 3 | 17 | 20 |

REP Member State Board of Education, District 5

| | 1 | TOTAL | VOTE % | By Mail E | arly Voting | Election Day |
|------------------|-----|-------|---------|-----------|-------------|-----------------|
| Lani Popp | | 29 | 70.73% | 3 | 13 | 13 |
| Robert Morrow | 797 | 12 | 29.27% | 0 | 5 | 7 |
| Total Votes Cast | | 41 — | 100.00% | 3 | 18 | 20 |

444

REP United States Representative District 35

Vote For 1

| | TOTAL | VOTE % | By Mail | Early Voting | Election Day |
|-----------------------------|-------|--------|---------|--------------|-----------------|
| Jenny Garcia Sharon | 0 | | 0 | 0 | 0 |
| "Guillermo" William Hayward | 0 | | 0 | 0 | 0 |
| Total Votes Cast | 0 | | 0 | 0 | 0 |


REP Member State Board of Education, District 5

| | Ţ | OTAL VOTE % | By Mail Early | Voting Ele | ection Day |
|------------------|-----|-------------|---------------|------------|---------------|
| Lani Popp | | 0 | 0 | 0 | 0 |
| Robert Morrow | 79/ | 0 | 0 | 0 | 0 |
| Total Votes Cast | | 0 | 0 | O | 0 |

446

REP Member State Board of Education, District 5

| | TOTAL | VOTE % | By Mail | Early Voting | Election Day |
|------------------|-------|---------|---------|--------------|-----------------|
| Lani Popp | 9 | 69.23% | 0 | 5 | 4 |
| Robert Morrow | 4 | 30.77% | 1 | 2 | 1 |
| Total Votes Cast | 13 | 100.00% | 1 | 7 | 5 |



447

REP United States Representative District 35

Vote For 1

| | TOTAL | VOTE % | By Mail | Early Voting | Election Day |
|-----------------------------|-------|---------|---------|--------------|-----------------|
| Jenny Garcia Sharon | 26 | 57.78% | 2 | 8 | 16 |
| "Guillermo" William Hayward | 19 | 42.22% | 5 | 8 | 6 |
| Total Votes Cast | 45 | 100.00% | 7 | 16 | 22 |

REP Member State Board of Education, District 5

| | TOTAL | VOTE % | By Mail E | arly Voting | Election Day |
|------------------|-------|---------|-----------|-------------|-----------------|
| Lani Popp | 30 | 68.18% | 7 | 9 | 14 |
| Robert Morrow | 14 | 31.82% | 0 | 7 | 7 |
| Total Votes Cast | 944 | 100.00% | 7 | 16 | 21 |

448

REP United States Representative District 35

Vote For 1

| | TOTAL | VOTE % | By Mail | Early Voting | Election Day |
|-----------------------------|-------|---------|---------|--------------|-----------------|
| Jenny Garcia Sharon | 12 | 44.44% | 1 | 5 | 6 |
| "Guillermo" William Hayward | 15 | 55.56% | 7 | 3 | 5 |
| Total Votes Cast | 27 | 100.00% | 8 | 8 | 11 |

REP Member State Board of Education, District 5

| | | TOTAL | VOTE % | By Mail Early | | ection Day |
|------------------|-----|-------|---------|---------------|---|---------------|
| Lani Popp | | 17 | 68.00% | 7 | 6 | 4 |
| Robert Morrow | 797 | 8 | 32.00% | 1 | 2 | 5 |
| Total Votes Cast | | 25 — | 100.00% | 8 | 8 | 9 |

450

REP United States Representative District 35

Vote For 1

| | TOTAL | VOTE % | By Mail | Early Voting | Election Day |
|-----------------------------|-------|---------|---------|--------------|-----------------|
| Jenny Garcia Sharon | 32 | 53.33% | 7 | 11 | 14 |
| "Guillermo" William Hayward | 28 | 46.67% | 2 | 8 | 18 |
| Total Votes Cast | 60 | 100.00% | 9 | 19 | 32 |

REP Member State Board of Education, District 5

| | | TOTAL | VOTE % | By Mail E | arly Voting | Election Day |
|------------------|----|-------|---------|-----------|-------------|-----------------|
| Lani Popp | | 47 | 77.05% | 9 | 13 | 25 |
| Robert Morrow | 70 | 14 | 22.95% | 0 | 6 | 8 |
| Total Votes Cast | | 61 | 100.00% | 9 | 19 | 33 |

451

REP United States Representative District 35

Vote For 1

| | TOTAL | VOTE % | By Mail | Early Voting | Election Day |
|-----------------------------|-------|---------|---------|--------------|-----------------|
| Jenny Garcia Sharon | 20 | 55.56% | 1 | 12 | 7 |
| "Guillermo" William Hayward | 16 | 44.44% | 0 | 8 | 8 |
| Total Votes Cast | 36 | 100.00% | 1 | 20 | 15 |

REP Member State Board of Education, District 5

| | 1/3 | TOTAL | VOTE % | By Mail E | arly Voting | Election Day |
|------------------|-----|-------|---------|-----------|-------------|-----------------|
| Lani Popp | | 27 | 69.23% | 7 | 16 | 10 |
| Robert Morrow | 79/ | 12 | 30.77% | 1 | 6 | 5 |
| Total Votes Cast | | 39 | 100.00% | 2 | 22 | 15 |

452

REP United States Representative District 35

Vote For 1

| | TOTAL | VOTE % | By Mail | Early Voting | Election Day |
|-----------------------------|-------|---------|---------|--------------|-----------------|
| Jenny Garcia Sharon | 10 | 62.50% | 3 | 3 | 4 |
| "Guillermo" William Hayward | 6 | 37.50% | 0 | 1 | 5 |
| Total Votes Cast | 16 | 100.00% | 3 | 4 | 9 |

REP Member State Board of Education, District 5

| | | TOTAL | VOTE % | By Mail Ea | arly Voting | Election Day |
|------------------|----|-------|---------|------------|-------------|-----------------|
| Lani Popp | | 12 | 75.00% | 2 | 5 | 5 |
| Robert Morrow | 79 | 4/ | 25.00% | 1 | 0 | 3 |
| Total Votes Cast | | 16 | 100.00% | 3 | 5 | 8 |

454

REP Member State Board of Education, District 5

| | TOTAL | VOTE % | By Mail | Early Voting | Election Day |
|------------------|-------|---------|---------|--------------|-----------------|
| Lani Popp | 35 | 76.09% | 9 | 16 | 10 |
| Robert Morrow | 11 | 23.91% | 4 | 5 | 2 |
| Total Votes Cast | 46 | 100.00% | 13 | 21 | 12 |



458

REP Member State Board of Education, District 5

| | TOTAL | VOTE % | By Mail | Early Voting | Election Day |
|------------------|-------|---------|---------|--------------|-----------------|
| Lani Popp | 50 | 75.76% | 6 | 25 | 19 |
| Robert Morrow | 16 | 24.24% | 3 | 2 | 11 |
| Total Votes Cast | 66 | 100.00% | 9 | 27 | 30 |



460

REP Member State Board of Education, District 5

| | TOTAL | VOTE % | By Mail | Early Voting | Election Day |
|------------------|-------|---------|---------|--------------|-----------------|
| Lani Popp | 29 | 58.00% | 3 | 20 | 6 |
| Robert Morrow | 21 | 42.00% | 8 | 8 | 5 |
| Total Votes Cast | 50 | 100.00% | 11 | 28 | 11 |



461

REP Member State Board of Education, District 5

| | TOTAL | VOTE % | By Mail | Early Voting | Election Day |
|------------------|-------|---------|---------|--------------|-----------------|
| Lani Popp | 27 | 71.05% | 2 | 11 | 14 |
| Robert Morrow | 11 | 28.95% | 0 | 5 | 6 |
| Total Votes Cast | 38 | 100.00% | 2 | 16 | 20 |



463

REP United States Representative District 35

Vote For 1

| | TOTAL | VOTE % | By Mail | Early Voting | Election Day |
|-----------------------------|-------|---------|---------|--------------|-----------------|
| Jenny Garcia Sharon | 38 | 63.33% | 4 | 16 | 18 |
| "Guillermo" William Hayward | 22 | 36.67% | 3 | 11 | 8 |
| Total Votes Cast | 60 | 100.00% | 7 | 27 | 26 |

REP Member State Board of Education, District 5

| | | TOTAL | VOTE % | By Mail Early Voting Election Day | | |
|------------------|----|-------|---------|-----------------------------------|----|----|
| Lani Popp | | 41 | 67.21% | 6 | 21 | 14 |
| Robert Morrow | 70 | 20 | 32.79% | 1 | 7 | 12 |
| Total Votes Cast | | 61 | 100.00% | 7 | 28 | 26 |